

Human Rights and Gender Equity Legal • Compulsory Education Blackboard Instruction [Students]



Contents

- 1.Notice
- 2. How to start the course on Blackboard
- (1)How to enroll on the course
- (2) How to start education video clips
- 3. How to take a quiz
- 4. How to confirm your course completion ★
- 5. Check the completion details in the portal

1. Notice



1. Duration and subjects of the course

Duration: from 11:00 22nd MARCH 2021 to 17:00 31th DECEMBER 2021

★'[Step3] Confirmation Course Completion' should be done till the end of the period above to be registered on KU Portal as completing this course

Subjects: Undergraduate students, general graduate school students, Law school students, professors, and other instructors

2.Course procedures

[Step1] watch all 7 video clips

[Step2] take a quiz and get a score above 70

[Step3] click 'Confirmation Course Completion' and log in KU Portal

★ You will not be shown as completing this course on university system when you do not proceed till [Step3]

3.How to check your course completion on KU Portal (available on Portal in Korean language)

Students: KU Portal > 수업 > 교육이수현황조회

Professors: KU Portal > 인사/급여 > KU온라인교육이수현황

1. 공지사항



4. Contents of the course video (Student)

Video clip 1: Universities and Human Rights (6' 19")

Video clip 2: Human Rights Education (17' 35")

Video clip 3: Structure of Violence on Everyday life (27' 20")

Video clip 4 : Sexual Harassment and Violence (26' 28")

Video clip 5: Domestic abuse (33' 06")

Video clip 6 : Sex Trafficking (30' 46")

Video clip 7 : Closing (1' 46")

Total: about 143' 20"

5.Inquiry

- Inquiries regarding content and certificates: humanrights@korea.ac.kr
- System related inquiries: elearning@korea.ac.kr



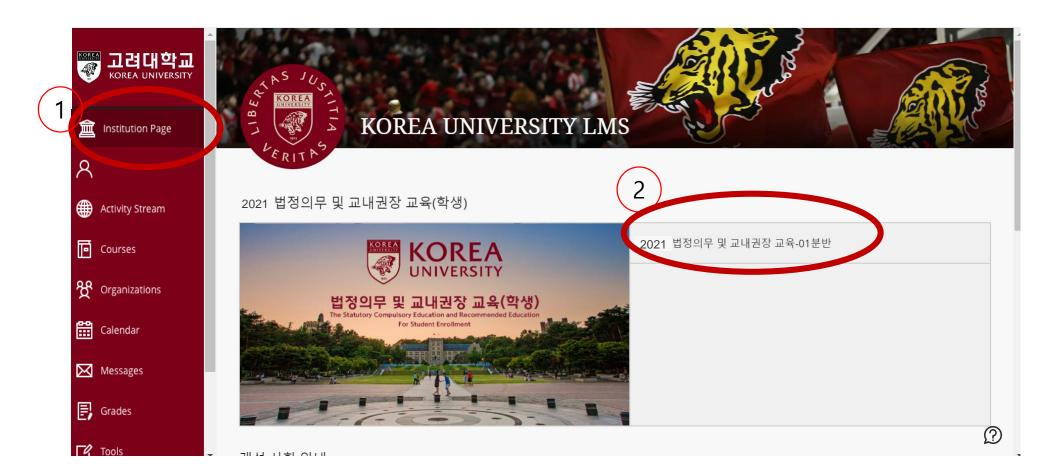
- 2. How to start the course on Blackboard
- (1) How to enroll on the course
 - Sign in to Blackboard (https://kulms.korea.ac.kr) with your KU Portal ID/ PW



(1) How to enroll on the course

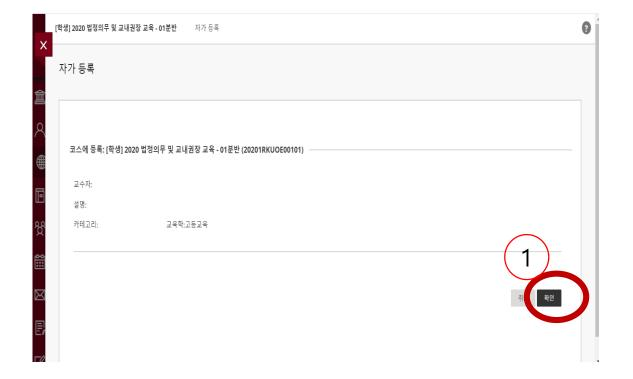


● ① Click 'Information Page'> ② Click '2021 법정의무교육 및 교내권장 교육 00분반
-You can enroll on the course anytime from 22nd March 2021 till 31th December 2021
-You need to enroll only one class



2. How to start the course on Blackboard (1) How to enroll on the course

● ① Click '확인'



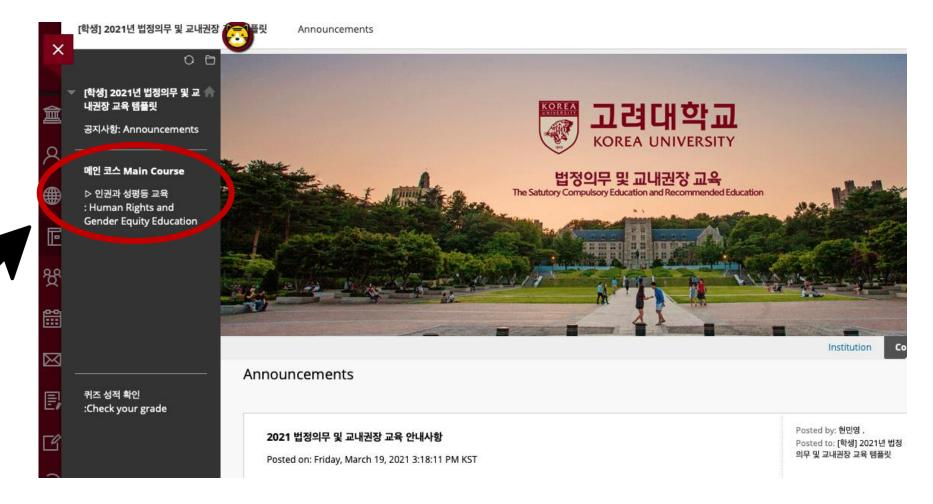


● ② Click '뒤로'





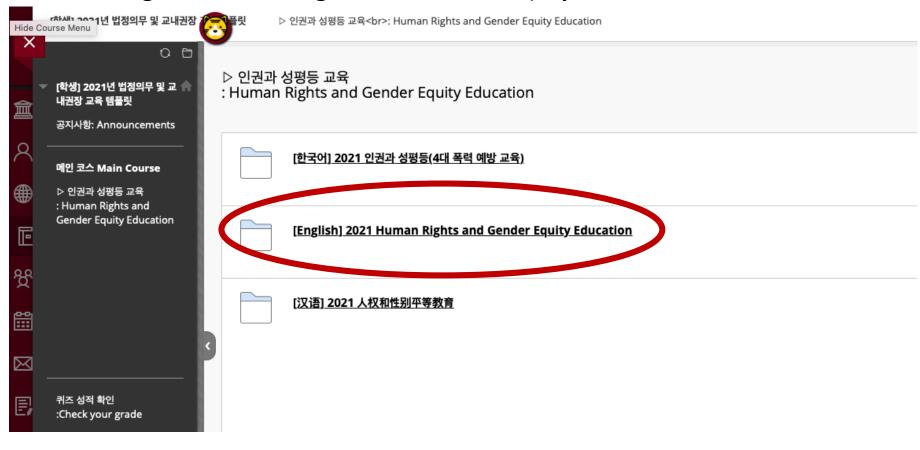
- (2) How to start education video clips
- Main course > Click ▷인권과 성평등 교육 : Human Rights and Gender Equity Education





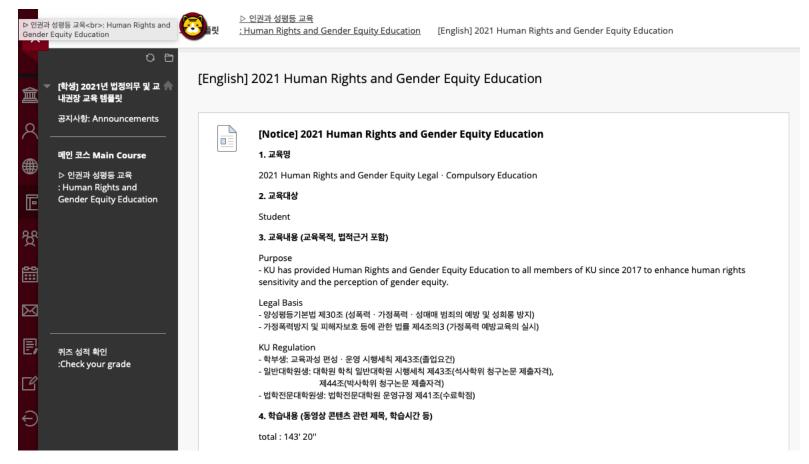
(2) How to start education video clips

Click [English] Human Rights and Gender Equity Education



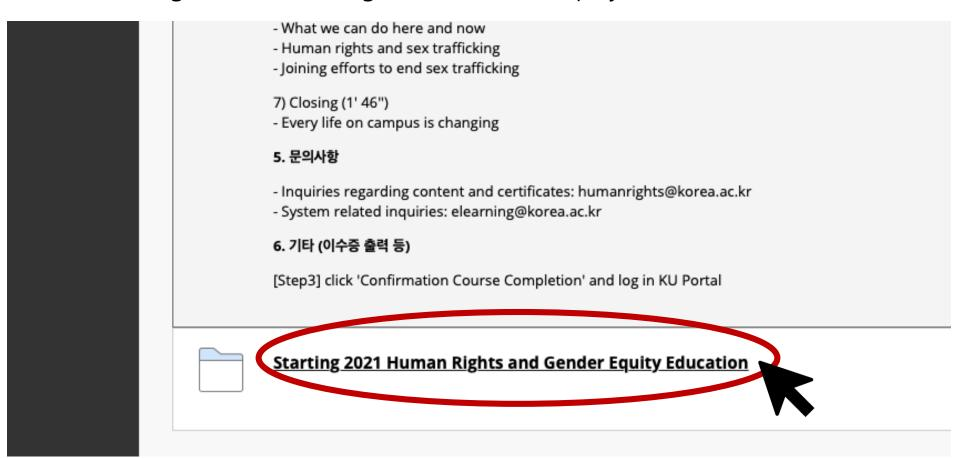


- (2) How to start education video clips
 - ■Please be aware of [Notice], and scroll down



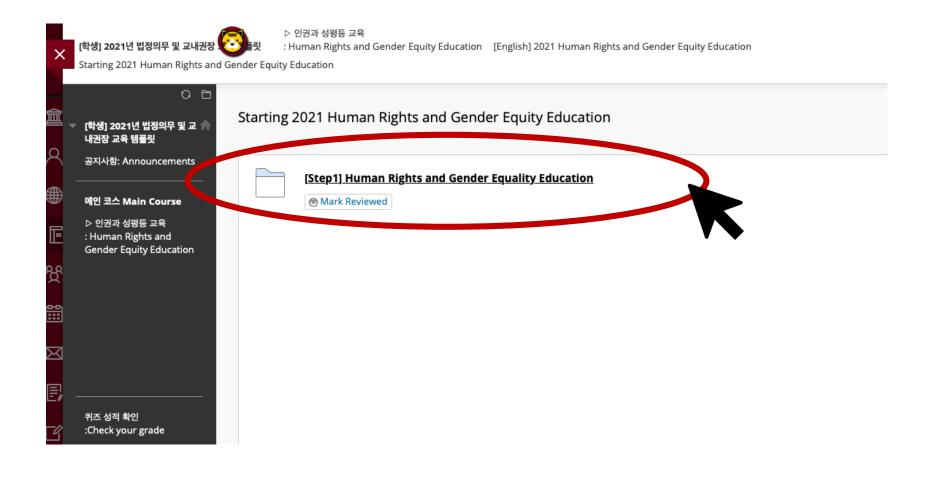


- (2) How to start education video clips
 - ●Click 'Starting 2021 Human Rights and Gender Equity Education





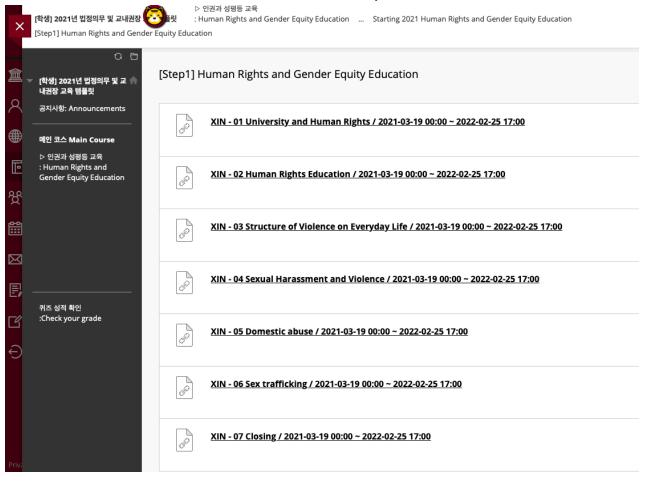
- (2) How to start education video clips
 - Click '[Step1] Human Rights and Gender Equality Education'





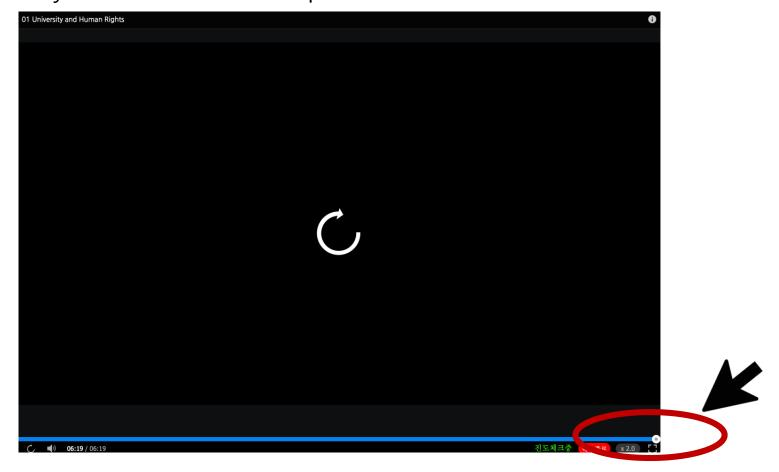
(2) How to start education video clips

●Click on all 01 to 07 links to watch each video clip



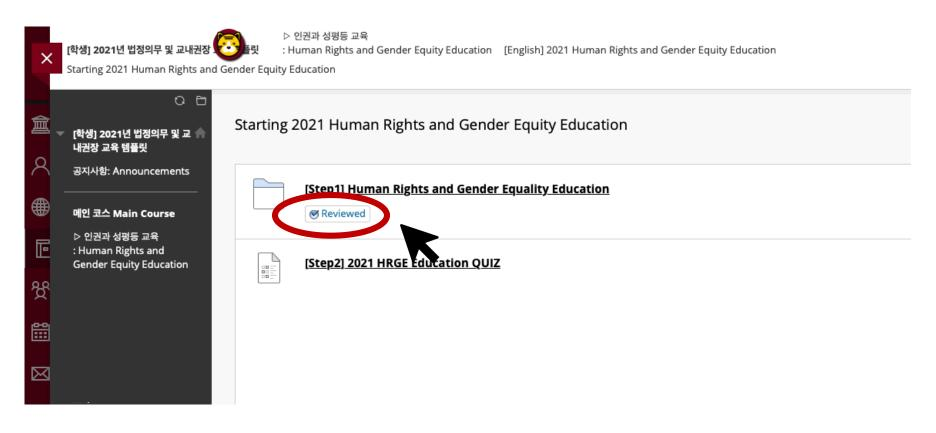


- (2) How to start education video clips
 - **DO NOT CLOSE BLACKBOARD WINDOW** if you close, it cannot be confirmed whether you watch the video clips



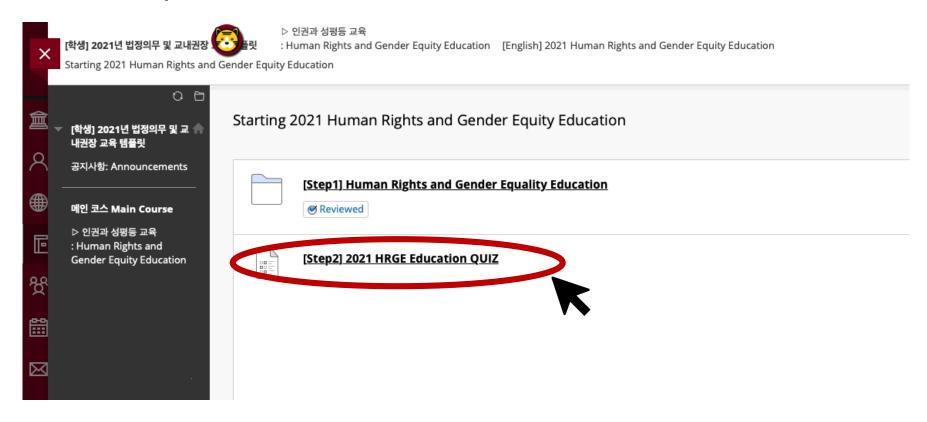


- Click 'Human Rights and Gender Equity Education' under Main Course
- Click "Marked Reviewed", then it changes to "Reviewed" and '[Step2] 2021 HRGE Education QUIZ' will be shown
- Do not click the button before watching all video clips The certificate will not be provided



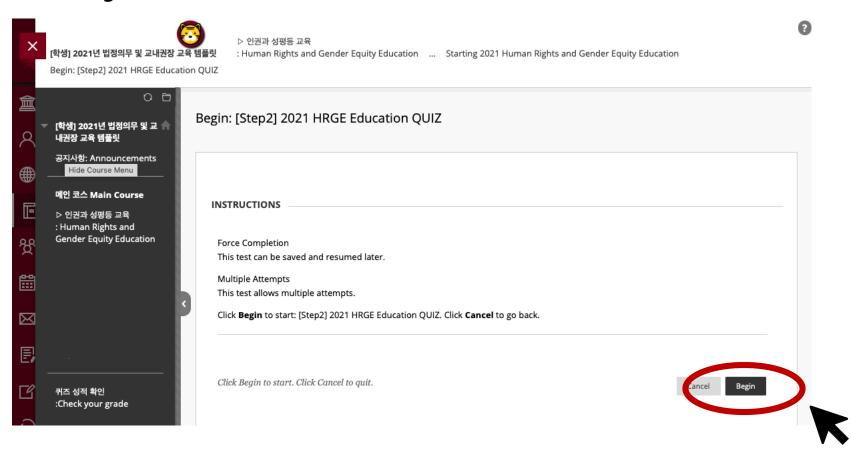


●Click " [step2] 2021 HRGE Education QUIZ"



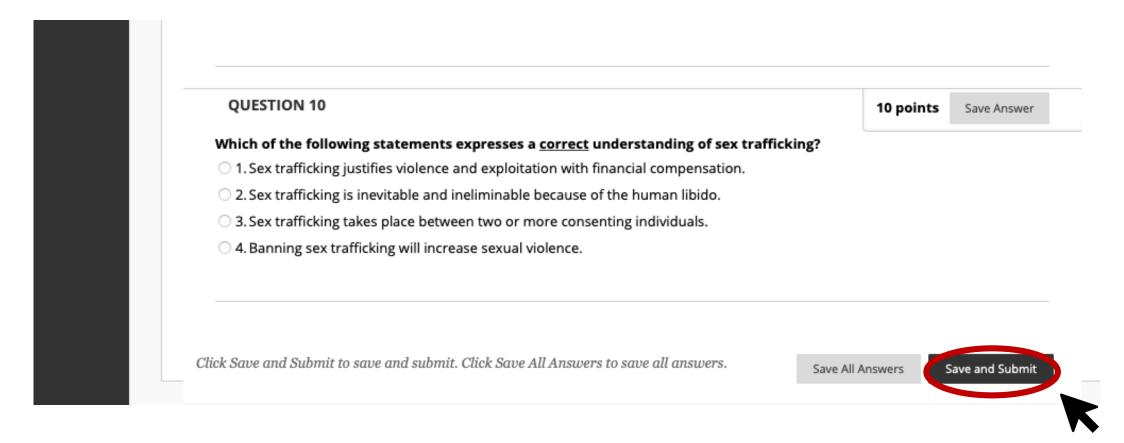


●Click "Begin"



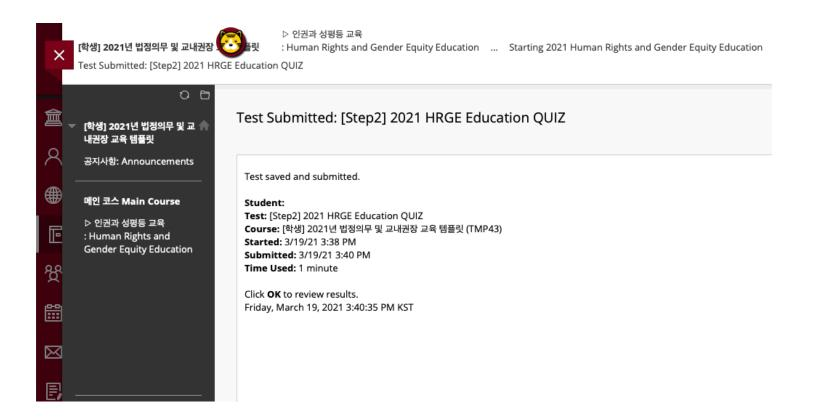


●If you complete the quiz please click "Save and Submit"





- Only when you marked a score above 70 from the quiz, '[Step3] 2021 HRGE Education Confirmation course completion' is activated
- [Step3] should be done to register your course completion in KU Portal ★



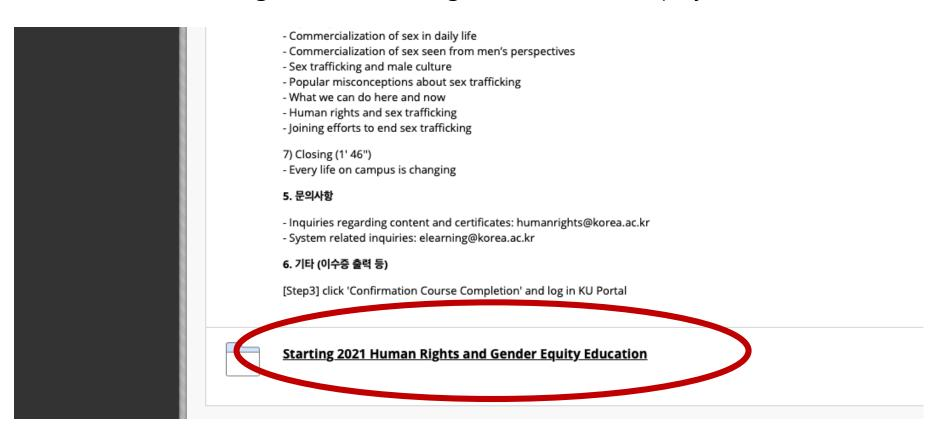


① Main Course: Human Rights and Gender Equity Education "Click"
 ② [English] Human Rights and Gender Equity Education "Click"





Scroll down > Starting 2021 Human Rights and Gender Equity Education "Click"





●Click [step3] Confirmation Course Completion





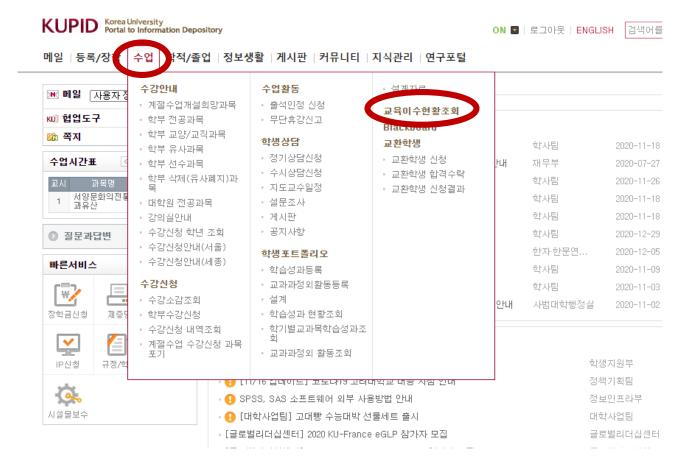
●Enter your KU Portal ID/PW, and Click '확인'





5. Check the completion details in the portal

●Student: portal>수업>교육이수현황조회





Thank you